





Lines And Seals Gutters With 100% Rubber!

When gutters leak, problems are just beginning. Deterioration rapidly grows, leaks increase, and replacement soon becomes inevitable. The alternative – reline with a

seamless rubber system.

Topps[®] is the answer. Seal and reline all types of gutters with revolutionary GutterGuard[®]. This extremely tough, remarkable rubber liner goes on by spray or brush, making a perfect custom fit every time. Because it's made using 100% rubber, GutterGuard[®] prevents further moisture attack, giving your gutter a durable seal.


GutterGuard's amazing ability to cling to edges works where you need it most — giving extra protection at seams and rivets. Water is blocked out. So is debris build-up, a common source for rust and corrosion to develop. Your system, with GutterGuard[®], flows better too with less cleaning.


GutterGuard[®] – your most affordable gutter protection package to prevent early replacement. Your gutter system gets a complete, custom fit seamless rubber liner with a simple application.

Typical Specifications

550%
1000 p.s.i.
0.25 perms
50% min.
<500 g/l

- Leaves no seams!
- No temporary tapes no dams!
- The durability of 100% rubber!
- Economical, easy application!









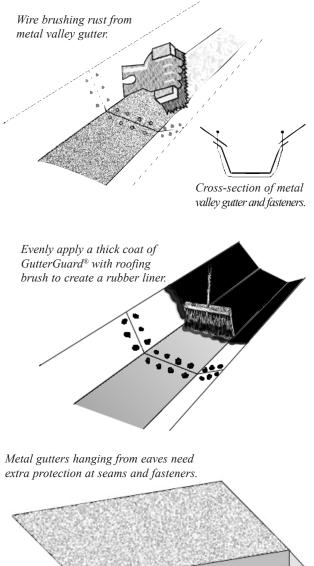
It's Easy to Restore Gutters with

GutterGuard[®]

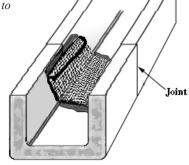
Clean gutters thoroughly. For metal gutters, wire brush or apply Topps[®] RustArrestor[™] to remove rust, then rinse. The surface must be completely clean and dry before application of the GutterGuard[®] System.

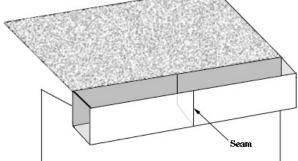
Tighten all fasteners. Replace any worn, missing, or stripped fasteners with flat head type of slightly larger size. Replace perforated areas as needed, or, using aluminum flashing, fit a new piece into a thick bed of Polyprene[®] or GutterGuard[®] and secure with fasteners. The new metal should be flush and extend at least 3" beyond the repair area. Heavily coat all edges.

Bab all fasteners with GutterGuard. Apply one even coat of GutterGuard at 2 gallons per 100 square feet using a stiff paint brush. Begin on the edges, allowing material to flow onto the pan. Move excess down the gutter with a heavier buildup along edges.



Concrete gutters require PolyCore™ embedded in GutterGuard[®] at joints to add reinforcement.





Independent Installer:

Topps Products Inc. • P O Box 515, Stilwell, KS 66085-0515 USA

Tel. (913) 685-2500, 1-800-867-7177 • Fax. (913) 851-9700, toll-free 1-855-265-COOL (2665) • e-mail: support@toppsproducts.com